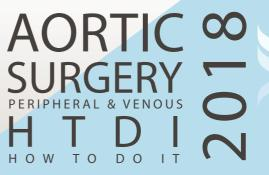
SCIENTIFIC PROGRAM











8th INTERNATIONAL CONGRESS

MILANO - ITALY DECEMBER 13th - 15th, 2018

Chairmen Roberto Chiesa, Germano Melissano

Ospedale San Raffaele, Milano Università Vita-Salute San Raffaele, Milano

www.aorticsurgery.it





Dear Colleagues,

it is with great pleasure that we hereby announce the 8th edition of the International Course: **Aortic** Surgery | Peripheral & Venous "How To Do It" to be held on December 13th - 15th, 2018 at Ospedale San Raffaele in Milano.

We are delighted and honored to announce a truly international faculty of almost 250 experts in their fields and distinguished keynote lecturers who will share their outstanding experience.

The main philosophy of the meeting will be unchanged and our mission will be to offer to the participants an update, focused mostly on the practical aspect of vascular surgery, through a dynamic format based on rapid paced presentations and several in-depth workshops particularly designed for young doctors.

However, there will be several changes and improvements in the format that we hope will enhance everybody's experience:

• Multidisciplinary up-to-date topics

• Abdominal and thoracic aortic disease

• Peripheral, carotid and venous disease

- Simulators
- Keynote lectures by acknowledged opinion
- World-class speakers

leaders

- Intense panel discussions
- Controversies / Debates

- Hands-on workshops
- Recorded live cases
- Industry updates
- E-posters from young investigators
- Cardiovascular Nursing Symposium
- English official language











Leipzig - Germany





Michael J.H.M. Jacobs

Armando Mansilha Porto - Portugal



Alberto Zangrillo Milano - Italy

Andrei Schmidt







We very much look forward to welcoming you in Milano next December for what we hope will be an enjoyable and rewarding meeting.



Roberto Chiesa





Germano Melissano





In cooperation with the world best vascular meetings





www.cice.com.br





www.leipzig-interventional-course.com



www.veithsymposium.org www.vascular-course.com





ORTIC | 2018

www.imacourse.com

www.portovascularconference.com www.civ-world.org

International Advisory Board

www.aortic-live.com

Maastricht - The Netherlands



Armando C. Lobato São Paulo SP - Brazil



Frank J. Veith New York City NY - USA





Vicente Riambau Barcelona - Spain



Heinz Jakob





Società Italiana di Chirurgia Vascolare ed Endovascolare



SCVE

Société de Chirurgie Vasculaire et Endovasculaire de Langue Française









	PINTA ROOM	ARRHYTHMOLOGY ROOM	NINA ROOM		PARACELSO ROOM 1	PARACELSO ROOM 2	UNIVERSITY ROOM	
08.00								08.00
08.15								08.15
08.30			HANDS-ON WORKSHOP			HANDS-ON WORKSHOP		08.30
08.45								08.45
09.00								09.00
09.15				HANDS-ON WORKSHOP ON SIMULATORS	ON SIMULATORS		09.15	
09.30					"Open AAA repair"	"Open AAA repair" (1 st Session) "Aortic arch debranching and repair" (1 st Session)		09.30
09.45			ON SIMULATORS "Turning REVAR		(1 36331011)			09.45
10.00			into an elective EVAR" (1 st Session)					10.00
10.15							10.15	
10.30								10.30
10.45								10.45
11.00		WORKSHOP						11.00
11.15	GORE SYMPOSIUM	"Advanced Aortic Procedure - Italian						11.15
11.30	"A great story	Expert Meeting						11.30
11.45	of commitment to innovation"	(IEM)"						11.45
12.00					HANDS-ON WORKSHOP	HANDS-ON WORKSHOP		12.00
12.15					ON SIMULATORS	ON SIMULATORS "Aortic arch debranching		12.15
12.30					"Open AAA repair" (2 nd Session)	and repair" (2 nd Session)		12.30
12.45					(2 ^m Session)			12.45





	SANTA MARIA ROOM	PINTA ROOM	NINA ROOM	PARACELSO ROOM 1	PARACELSO ROOM 2	UNIVERSITY ROOM	
13.00							13.00
13.15							13.15
13.30	Session 1 Miscellanea				HANDS-ON WORKSHOP		13.30
13.45	Miscellanea		HANDS-ON WORKSHOP ON SIMULATORS	HANDS-ON WORKSHOP ON SIMULATORS	ON SIMULATORS "Aortic arch debranching and repair" (2 nd Session)		13.45
14.00			EVAR	"Open AAA repair"			14.00
14.15			(1 st Session)	(2 nd Session)			14.15
14.30	Session 2						14.30
14.45	Carotid I						14.45
15.00							15.00
15.15	Industry Facus 1						15.15
15.30	Industry Focus 1						15.30
15.45	Keynote Lecture I Benjamin W. Starnes						15.45
16.00							16.00
16.15	Session 3						16.15
16.30	Endoleaks						16.30
16.45			HANDS-ON WORKSHOP ON SIMULATORS				16.45
17.00			EVAR				17.00
17.15	Session 4		(2 nd Session)				17.15
17.30	Aorta and peripheral arteries						17.30
17.45							17.45
18.00	Industry Focus 2						18.00
18.15							18.15
18.30	Keynote Lecture II Michel S. Makaroun						18.30
18.45	Session 5						18.45
19.00	AAA EVAR						19.00
19.15							19.15
19.30							19.30





	SANTA MARIA ROOM	PINTA ROOM	NINA ROOM	PARACELSO ROOM	UNIVERSITY ROOM 1	UNIVERSITY ROOM 2
08.00	Session 6 How to overcome the current					
18.15	unmet needs in TEVAR					
8.30	S			HANDS-ON WORKSHOP	HANDS-ON WORKSHOP	
08.45	TE	WORKSHOP		"Foam sclerotherapy: from aesthetic to	ON SIMULATORS "For AAA and Iliac	
9.00		"How to write a paper that gets published"		functional disease"	Branched Devices platform"	
9.15	Session 7			(1 st Session)	(1 st Session)	
9.30	Aortic arch					
9.45						
0.00	Industry Focus 3					
0.15						
0.30	Keynote Lecture III Alan Lumsden					
0.45	Session 8					
1.00	Juxta/Para renal AAA					
1.15	CICE2018			HANDS-ON WORKSHOP	HANDS-ON WORKSHOP ON SIMULATORS	
1.30		WORKSHOP "Foam sclerotherapy: "Understanding from aesthetic to	"For AAA and Iliac			
1.45	Session 9	Professional Guidelines"		functional disease" (2 nd Session)	Branched Devices platform"	
2.00	Complex aortic procedures				(2 nd Session)	
2.15						
2.30	INAUGURATION CEREMONY					
2.45	Keynote Lecture IV Gustavo S. Oderich					
3.00						
3.15						
.30	LUNCH					
3.45		E-POSTER SESSION 1		LUNCH	LUNCH	
4.00						
14.15						





	SANTA MARIA ROOM	PINTA ROOM	NINA ROOM	PARACELSO ROOM	UNIVERSITY ROOM 1	UNIVERSITY ROOM 2	
14.30							14.30
14.45	Session 10						14.45
15.00	Ruptured AAA	WORKCHOR		HANDS-ON WORKSHOP	HANDS-ON WORKSHOP ON SIMULATORS "For AAA and Iliac Branched Devices platform" (3 rd Session)		15.00
15.15		WORKSHOP "Negative pressure		"Peripheral			15.15
15.30		therapy in vascular surgery"		revascularization with Omniflow graft"			15.30
15.45	Session 11						15.45
16.00	Aortic arch & dissection						16.00
16.15							16.15
16.30	Industry Focus 4						16.30
16.45							16.45
17.00	Keynote Lecture V Germano Melissano						17.00
17.15	Session 12						17.15
17.30	Type B dissection						17.30
17.45	AORTIC			HANDS-ON WORKSHOP "Carotid endarterectomy"	HANDS-ON WORKSHOP ON SIMULATORS		17.45
18.00	IVE				"For AAA and Iliac		18.00
18.15					Branched Devices platform"		18.15
18.30	Industry Focus 5				(4 th Session)		18.30
18.45							18.45
19.00	Keynote Lecture VI Alberto Corsini						19.00
19.15							19.15
19.30							19.30





	SANTA MARIA ROOM	PINTA ROOM	NINA ROOM	PARACELSO ROOM	UNIVERSITY ROOM 1	UNIVERSITY ROOM 2	VASCULAR SURGERY OUTPATIENT CLINIC	
)7.45								1
08.00	Session 13			HANDS-ON				
08.15	More interesting aortic topics			WORKSHOP	HANDS-ON			
08.30			HANDS-ON WORKSHOP	"New frontiers in the treatment of	WORKSHOP			
8.45	Session 14		ON SIMULATORS "Turning REVAR into	DVT:	ON SIMULATORS "For AAA and Iliac Branched		HANDS-ON WORKSHOP "Carotid duplex ultrasound"	
9.00	Venous disease		an elective EVAR"	from				
9.15	MARTIN MARTIN	(2 nd Session)	pharmacological therapy to	Devices platform" (5 th Session)		utilasounu		
9.30	and the second s			endovascular				
9.45	Industry Focus 6			treatment"				
0.00	Industry Focus o							
0.15	Keynote Lecture VII James H. Black III							
0.30								
0.45								
1.00	Session 15 Infections				HANDS-ON			
1.15	Infections	HANDS-ON WORKSHOP	HANDS-ON	WORKSHOP ON		HANDS-ON		
1.30		WORKSHOP	ON SIMULATORS	WORKSHOP	SIMULATORS "For AAA and		WORKSHOP	
1.45	Constant 4C	"Deep Venous Thrombosis"	"Turning REVAR into an elective EVAR"	"New solutions for venous disease"	Iliac Branched		"Venous duplex ultrasound"	
2.00	Session 16 Organ protection		(2 nd Session)		Devices platform" (6 th Session)		utitisounu	
2.15	2015				(* *******			
2.30								
2.45								
3.00	Industry Focus 7							
3.15	-							
3.30	Keynote Lecture VIII Joseph S. Coselli							
3.45						BOSTON SCIENTIFIC LUNCH SYMPOSIUM		
4.00	LUNCH	E-POSTER SESSION 2	LUNCH	LUNCH	LUNCH	"Venous disease management: from acute to chronic for an	LUNCH	
4.15						optimal patient pathway"		





	SANTA MARIA ROOM	PINTA ROOM	NINA ROOM		PARACELSO ROOM	UNIVERSITY ROOM 1	UNIVERSITY ROOM 2	
14.30	Session 17							14.30
14.45	Visceral arteries							14.45
15.00	(məc	HANDS-ON			HANDS-ON WORKSHOP	HANDS-ON WORKSHOP ON SIMULATORS		15.00
15.15		WORKSHOP ON SIMULATORS			"Graduated compression	"For AAA and Iliac Branched Devices platform"		15.15
15.30		"When varicose veins are only the tip			for vein and lymphatic disease"			15.30
15.45	Session 18 Aortic valve &	of the iceberg"		(7 th Session)			15.45	
16.00	ascending aorta							16.00
16.15								16.15
16.30	Young Investigators Competition							16.30
16.45	Keynote Lecture IX Eric Verhoeven							16.45
17.00								17.00
17.15	Session 19 Carotid II							17.15
17.30	Lande -							17.30
17.45								17.45
18.00	Session 20							18.00
18.15	Miscellanea II							18.15
18.30	CLOSING REMARKS							18.30
18.45								18.45
19.00								19.00
19.15								19.15
19.30								19.30





13.00	SESSION 1 MISCELLANEA I Moderators: Giovanni Colacchio, Maurizio Taurino, James Tunnicliffe	14.11	SESSION 2 CAROTID I Moderators: Piergiorgio Cao, Bruno Gossetti, Gaetano Lanza	15.56	SESSION 3 ENDOLEAKS Moderators: Angelo Argenteri, Stefano Bonardelli, Ronald L. Dalman	16.55	SESSION 4 AORTA AND PERIPHERAL ARTERIES Moderators: Dalmazio Frigerio, Michel S. Makaroun, Alessandro Pini
13.01	Gluteal compartment syndrome following AAA treatment Speaker: Umberto M. Bracale	14.12	Contralateral occlusion increasing the risk in neurological complications associated with carotid endarterectomy	15.57	Minimally invasive options for prevention and treatment of Type II endoleak	16.56	Is the 5.0/5.5 threshold for the treatment of AAA still justified? Speaker: Frank Vermassen
13.07	Circumferential fenestrated aortic stent-graft. First implantation in Europe of a new custom-made device Speaker: Gaetano La Barbera	14.18	Speaker: Enrico Sbarigia Carotid bifurcation resection and replacement with PTFE for aneurysmatic disease	16.03	Speaker: Athanasios D. Giannoukas Treatment of Type I B endoleak Speaker: Antonio Freyrie	17.02	Management of peripheral arterial aneurysms in patients with vascular connective tissue disorders Speaker: Isabelle Van Herzeele
13.13	Current management of chronic mesenteric ischemia Speaker: Guido Bajardi	14.24	Speaker: Giulio Illuminati Cerebral ischemic lesions and carotid stenosis	16.09	Transcaval embolization of Type II endoleak Speaker: Tilo Kölbel	17.08	Ruptured TAAA with 4 branches chimney Speaker: Francesco Intrieri
13.19	Critical limb ischemia and hemodialysis Speaker: Sergio Losa	14.30	Speaker: Gianluca Faggioli Safety of carotid revascularization in the acute period	16.15	Comparison between intra-operative sac embolization in EVAR and EVAS for the prevention of Type II endoleak	17.14	Open aortic and peripheral arterial surgery as rescue for impossible or complicated endovascular procedures
13.25	From Fogarty to hybrid and endovascular treatment. Latest innovations in acute limb ischemia treatment Speaker: Gianmarco de Donato	14.36	Speaker: Massimo Lenti Urgent carotid endarterectomy Speaker: Laura Capoccia	16.21	Speaker: Paolo Frigatti EVAR follow-up: traumas could facilitate late high flow endoleaks	17.20	Speaker: Melina Vega de Céniga Multimodality imaging of vasculitis Speaker: Francesco De Cobelli
13.31	Endovascular treatment of mycotic aneurysm - a paradigm shift Speaker: Anders Wanhainen	14.42	Embolic protection during CAS Speaker: Michele Antonello	16.27	Speaker: Francesco Setacci Impact of diabetes on endoleaks and re-intervention after EVAR Speaker: Natzi Sakalihasan	17.26	Thoracic outlet syndrome: standardized selection and surgical approach yields optimal results
13.37	Hybrid treatment of femoro-popliteal lesions Speaker: Felice Pecoraro	14.48	Global registry for extracranial carotid aneurysms: an update on the first 350 cases	16.33	What diabetes can teach us about AAA? Speaker: Ronald L. Dalman	17.32	Speaker: Laurent Chiche Identification of a novel circulating discrimination for aortic ectasia in
13.43	Chimney approach to aortic arch aneurysm	14.54	Speaker: Gert de Borst Asymptomatic carotid stenosis and ACST-2 Speaker: Alison Halliday	16.39	A new technique to treat and prevent endoleaks after EVAR Speaker: Michael J.H.M. Jacobs	17.20	Marfan Syndrome Speaker: Erica Rurali Renal protection during open complex
13.49	Speaker: Jorge Fernandez Noya Symptomatic popliteal arteries aneurysms: therapeutic options and	15.00-15.09	Round table/Discussion	16.45-16.54	Round table/Discussion	17.38	aortic surgery Speaker: Yamume Tshomba
	rationale approach Speaker: Roberto Gattuso	15.10-15.39	INDUSTRY FOCUS 1			17.44	Thoracic endovascular aortic repair fenestration & chimney technique: 4000 cases treated
13.55	The role of thoracic surgeon in thoracic and thoraco-abdominal aortic surgery Speaker: Giampiero Negri	15.40-15.55	KEYNOTE LECTURE I Benjamin W. Starnes			17.50-17.59	Speaker: Chang Shu Round table/Discussion
14.01-14.10	Round table/Discussion		Ruptured aneurysm protocol. Lessons from a busy aortic center			18.00-18.29	INDUSTRY FOCUS 2
						18.30-18.45	KEYNOTE LECTURE II Michel S. Makaroun Open conversion for failed EVAR



minute for their comment

and Discussant 1

③ Speakers are allowed 5 minutes for their presentation



18.46 **SESSION 5** AAA EVAR Moderators: Laurent Chiche, Luca Di Marzo, **Giancarlo Palasciano** Management of large common iliac 18.47 arteries during EVAR Speaker: Nabil Chakfé Second Harmonic Generation Imaging 18.53 for analysis of tissue remodelling in AAA development Speaker: Tina Cohnert 10 year outcome analysis of the ITER 18.59 registry for infra renal AAA Speaker: Giovanni Pratesi The AIDA trial: prophylactic mesh 19.05 augmentation of the abdominal wall following AAA surgery Speaker: Sebastian Debus Laparoscopic aortic surgery 19.11 Speaker: Marc Coggia Contrast free approach of patients with 19.17 abdominal aortic diseases and renal insufficiency Speaker: Alessia Giaquinta The feasibility of ambulatory EVAR 19.23 Speaker: Olivier A. Goëau-Brissonnière Spontaneous rupture of the aorta 19.29 Speaker: Maria Grazia Bordoni 19.35-19.45 Round table/Discussion



08.00-08.59	SESSION HOW TO OV THE CURREN NEEDS IN T Moderators:	ERCOME	09.00	SESSION 7 AORTIC ARCH Moderators: James H. Black III, Wilhelm Sandmann, Giovanni Simonetti
	Panellists:	Jean-Marc Alsac Martin Czerny Mauro Gargiulo	09.01	Retrograde dissection and stent-graft induced new entry tear after endovascular aortic repair for thoracic aortic dissection Speaker: Ludovic Canaud Discussant: Andrea Ascoli Marchetti
		Tilo Kölbel Gustavo S. Oderich	09.08	Aortic arch aneurysm: hybrid vs total endo treatment Speaker: Franco Grego Discussant: Pasqualino Sirignano
		Santi Trimarchi	09.15	Total arch repair and epiaortic vessels de-branching in acute Type A dissection. Preparing a safe proximal LZ for TEVAR Speaker: Álvaro Laranjeira Santos Discussant: Alberto Froio
			09.22	Current management and outcome of acute dissection with proximal entry tear in the arch Speaker: Santi Trimarchi Discussant: Alberto Scuro
			09.29	Technical tips of arch replacement in preparation for TAAA repair Speaker: Christian D. Etz Discussant: Luca Apruzzi
			09.36	Hybrid treatment of arch aneurysms Speaker: Andrea L. Kahlberg Discussant: Anna Maria Socrate
			09.43	Double inner branch devices for arch disease: results from an Italian registry Speaker: Ciro Ferrer Discussant: Vittorio Baratta
			09.50-09.59	Round table/Discussion
			10.00-10.29	INDUSTRY FOCUS 3
			10.30-10.45	KEYNOTE LECTURE III Alan Lumsden Imaging for advanced aortic interventions





	10.46	SESSION 8 CICE2018 JUXTA/PARA RENAL AAA Moderators: Armando C. Lobato, Arnaldo Ippoliti, Eric Verhoeven	11.35	SESSION 9 COMPLEX AORTIC PROCEDURES Moderators: Mauro Ferrari, Marcelo Ferreira, Nicola Mangialardi		14.30	SESSION 10 RUPTURED AAA Moderators: Patrizio M. Castelli, Antonio M. Jannello, Benjamin W. Starnes	15.30	SESSION 11 AORTIC ARCH & DISSECTION Moderators: Roberto Di Bartolomeo, Ruggero De Paulis, Claudio Muneretto
	10.47	Comparative analysis of fenestrated and chimney stent-graft Speaker: Benjamin Chua	11.36	Solutions to serious complications after complex f-EVAR/f-TEVAR Speaker: Gian Franco Fadda		14.31	Surgeon-modified endografts and off-the-shelf multi branched devices in complex aortic emergencies Speaker: Nikolaos Tsilimparis	15.31	Impact of aortic root surgery during Type A aortic dissection Speaker: Ruggero De Paulis
	10.53	Extent of aortic coverage with open surgery, fenestrated or branched stent-graft Speaker: Enrico Rinaldi Inner branches device a possible	11.42	f/b-EVAR: bridging stent devices in fenestrated and branched EVAR Speaker: Giuseppe Panuccio f-EVAR after previous EVAR. Results and technical tips. (Results from nationwide		14.38	Peculiarities of endovascular treatment for RAAA Speaker: Stefano Gennai	15.38	Discussant: Giuseppe Iaci Fate of the distal aorta after surgery for Type A aortic dissection Speaker: Claudio F. Russo Discussant: Guido Gelpi
	10.59	off-the-shelf solution for juxta/para renal AAA Speaker: Marcelo Ferreira Use of abdominal chimney for	11.54	database from the Netherlands) Speaker: Barend Mees Results of endovascular treatment of TAAA treated urgently	ands) Ideatment of Ideatment of the	Discussant: Giuseppe Cilli Re-interventions after RAAA Speaker: Janet Powell Discussant: Diletta Loschi	15.45	Hemiarch versus total arch replacement in the management of Type A aortic dissection Speaker: Mauro Rinaldi	
	11.05	juxta/para renal AAA: pros and cons Speaker: Sonia Ronchey 12.00 Concurrent comparison of fenestrated endografting and open repair for para renal AAA Speaker: Fabio Verzini 12.06 Treatment choices for juxta/para renal	12.00	Speaker: Giovanni Torsello Percutaneous access and closure of the axillary artery during complex aortic endovascular procedures		14.52	Repair of RAAA in the presence of the horseshoe kidney Speaker: Lazar B. Davidovic Discussant: Antonio M. Jannello	15.52	Discussant: Alessandro Verzini Frozen Elephant Trunk for degenerative aortic aneurysm; moving to Zone 0 Speaker: Davide Pacini
r their comment	11.17		para renal AAA Speaker: Luca Bertoglio Speaker: Fabio Verzini 12.06 Fenestrated and branched endograft	14.59 15.06	The risk of rupture for AAA Speaker: Igor Koncar Discussant: Luca Garriboli EVAR for RAAA: how I do it and what are	15.59	Discussant: Paola Redaelli Long-term results of Frozen Elephant Trunk Speaker: Heinz G. Jakob Discussant: Luca Bertoglio		
ant 1 minute for their	11.23	Speaker: Mohamed Hosny Sandwich Technique for complex aorto-iliac aneurysm	12.12	Speaker: Mauro Gargiulo f-BEVAR for chronic dissections Speaker: Stéphan Haulon			the results? Speaker: Benjamin W. Starnes Discussant: Vittorio Dorrucci	16.06	Debranch first technique and Frozen Elephant Trunk in chronic Type A aortic dissection: why we do it? Speaker: Alessandro Castiglioni
n and Discussant 1	11.29-11.34	Speaker: Armando C. Lobato Round table/Discussion	12.18	The fate of patients not operated for DTA and TAAA Speaker: Gabriele Piffaretti		15.13	Aortic endograft sizing in patients with RAAA Speaker: Zoran Rancic Discussant: Domenico Benevento	16.13	Discussant: Carlo Antona An endovascular valve-carrying conduit for the treatment of acute Type A aortic
ir presentatio			12.24-12.34 12.35-12.54	Round table/Discussion INAUGURATION CEREMONY		15.20-15.29	Round table/Discussion		dissection Speaker: Martin Czerny Discussant: Nicola Buzzatti
inutes for the	Speakers are allowed 5 minutes for their presentation and respectively.		12.55-13.10	KEYNOTE LECTURE IV Gustavo S. Oderich Complex endovascular repair				16.20	Ascending TEVAR Speaker: Tilo Kölbel Discussant: Alessandro Grandi
/ed 5 m			13.11-14.29	LUNCH					Round table/Discussion
e allow									INDUSTRY FOCUS 4 KEYNOTE LECTURE V
🕓 Speakers ar								17.04-17.19	Germano Melissano The STABILISE technique for acute/subacute Type B dissection



minute for their comment

presentation and Discussant 1

③ Speakers are allowed 5 minutes for their



AORTIC **SESSION 12** 17.20 **TYPE B DISSECTION** Moderators: Heinz G. Jakob, Joseph S. Coselli, Francesco Speziale Pregnancy and aortic dissection 17.21 Speaker: James H. Black III Consistency of predictors of aortic events 17.27 in uncomplicated Type B dissection Speaker: Santi Trimarchi How does the descending aortic 17.33 geometry change during acute Type B aortic dissection? Speaker: Martin Czerny Lessons learnt in endovascular 17.39 treatment of post-dissection aneurysms Speaker: Piotr Kasprzak Complex endovascular repair of 17.45 post-dissection aortic aneurysms Speaker: Raffaele Pulli 17.51 Intimal disruption (STABILISE concept) by dilatation of thoraco-abdominal aortic bare stents is our first line treatment to obtain complete distal sealing in both acute and chronic aortic dissections Speaker: Jean-Marc Alsac Treatment of chronic dissection with 17.57 fenestrated and branched endografts: what have we learned? **Speaker: Eric Verhoeven** The final design of the INTACT-AD trial 18.03 on uncomplicated Type B dissection Speaker: Firas F. Mussa Open repair of thoraco-abdominal 18.09 aneurysm in chronic dissection/previous TEVAR Speaker: Aung Ye Oo Round table/Discussion 18.15-18.24 18.25-18.54 INDUSTRY FOCUS 5 18.55-19.10 KEYNOTE LECTURE VI Alberto Corsini Cholesterol, arterial inflammation and destabilization of atherosclerotic plaque:



07.45	SESSION 13 MORE INTERESTING AORTIC TOPICS Moderators: Alan Lumsden, Stefano Michelagnoli, Carlo Setacci	08.45	SESSION 14 VENOUS DISEASE Moderators: Armando Mansilha, Pierfrancesco Veroux, Arno von Ristow
07.46	Endovascular treatment of thoracic aorta blunt trauma, complications and re-interventions Speaker: Luigi Irace	08.46	Venous reconstruction in oncological surgery: can the limit of operability be extended in vascular tumor invasion? Speaker: Arno von Ristow
07.52	Standard "off-the-shelf" multibranched thoraco-abdominal endograft in a multicenter experience Speaker: Roberto Silingardi	08.52	Acute deep vein thrombosis. Indications and treatment with a mechanical thrombectomy system Speaker: Domenico Baccellieri
07.58	Embolization in emergency setting Speaker: Gianpaolo Carrafiello	08.58	Central venous stenosis and occlusions: strategies to cross and maintain patency Speaker: Benjamin Chua
08.04	3D printing in complex aortic disease Speaker: Enrico M. Marone Strategies to prevent Type II endoleak	09.04	Management and medical treatment of deep venous thrombosis Speaker: Adriana Visonà
08.10 08.16	Speaker: Flavio Peinetti Adverse events during branched and fenestrated aortic stent grafting	09.10	High technology for treating advanced chronic venous disease in low income population: breaking paradigms Speaker: Marcelo Liberato de Moura
08.22	Speaker: Denis C. Rossato Mini-invasive open repair for AAA in the current EVAR era Speaker: Claudio Novali	09.16	Mid-term sustained relief from headaches after balloon angioplasty of the internal jugular vein Speaker: Pierfrancesco Veroux
08.28	Type A dissection with malperfusion: arch repair first or TEVAR of descending aorta first?	09.22	The Eagle Jugular Syndrome Speaker: Paolo Zamboni
.34-08.44	Speaker: Firas F. Mussa Round table/Discussion	09.28	Treating acute DVT with DOACs - advances and challenges Speaker: Armando Mansilha
		09.34	Recent developments in thermal ablation and effects of vein wall Speaker: Mark Whiteley
		09.40-09.49	Round table/Discussion
		09.50-10.19	INDUSTRY FOCUS 6
		10.20-10.35	KEYNOTE LECTURE VII James H. Black III Surgical issues involving portal vein and IVC

24

new indications and new weapons



Saturday, December 15th - MORNING - Santa Maria Room



12.44-12.54	Round table/Discussion	14.30	SESSION 17
12.55-13.24	INDUSTRY FOCUS 7		VISCERAL ARTERIES Moderators: Mohamed Hosny,
13.25-13.40	KEYNOTE LECTURE VIII Joseph S. Coselli		Maurizio Cariati, Francesco Spinelli
13.40-14.29	Aortic arch repair LUNCH	14.31	Chronic mesenteric artery pathologie Speaker: Nabil Chakfé
		14.37	Chronic mesenteric ischemia: open surgical treatment Speaker: Carlo Ruotolo
_		14.43	Open surgery of visceral arteries Speaker: Stefano Camparini
		14.49	Are there any indications for open surgery of the renal artery left? Speaker: Luís Mendes Pedro
		14.55	Different techniques to treat visceral aneurysms Speaker: Irene Morelli
	Set to a	15.01	Endovascular treatment of visceral aneurysms: covered stenting vs transcatheter embolization Speaker: Massimo Venturini
- all	AN CONT	15.07	Open and endovascular strategies for hepatic artery aneurysms repair Speaker: Daniele Mascia
		15.13	Are there any indications for open surgery of the superior mesenteric and/or celiac arteries? Speaker: Erica Mitchell
		15.19-15.27	Round table/Discussion
stol.			
4.4			
10.00	All of the second se		

10.36	SESSION 15
	INFECTIONS Moderators: Nabil Chakfè, Carlo Pratesi, Riccardo Rosati
10.37	Neo Aorto Iliac System (NAIS) with deep veins of the legs in the treatment of prosthetic aortic infection Speaker: Roberto Mezzetti Discussant: Alessandro Bandiera
10.44	Surgery for post-operative infectious aneurysms of the aortic arch and descending thoracic aorta Speaker: Leo A. Bockeria Discussant: Fiore Ferilli
10.51	Treatment results of descending thoracic aortic graft and endograft infection: a systematic review Speaker: Andrea L. Kahlberg Discussant: Karaoglan Liberato de Moura
10.58	Aortic repair in patients with infection Speaker: Joseph S. Coselli Discussant: Pietro Mingazzini
11.05	Radical surgical strategies for infected thoracic endografts and esophageal fistula Speaker: Michael J.H.M. Jacobs Discussant: Andrea Melloni
11.12	Treatment of the esophagus in patients with aorto-esophageal fistulae Speaker: Paolo Parise Discussant: Alessandro Grandi
11.19	Surgery in aorto arteritis Speaker: Bashi V. Velayudhan Discussant: Matteo Bossi
11.05 11.12 11.19 11.26 11.33-11.39	Intercostal muscle pedicle flap as adjunct to aorto-esophageal fistula treatmen Speaker: Angelo Carretta Discussant: Diletta Loschi
11.33-11.39	Round table/Discussion

11.40	SESSION 16 ORGAN PROTECTION Moderators: Michael J.H.M. Jacobs, Gustavo S. Oderich, Domenico Palombo
11.41	Experimental animal model of ischemia and reperfusion injury Speaker: Bianca Pane Discussant: Niccolò Carta
11.48	Management of SCI using a systems biology approach: dream or soon a reality? Speaker: Bijan Modarai Discussant: Alberto Scuro
11.55	Intra-operative monitoring in TAAA surgery: San Raffaele prospective study Speaker: U. Del Carro/F. Bianchi Discussant: Emidio Costantini
12.02	Air embolism prevention during TEVAR Speaker: Tilo Kölbel Discussant: Luigi Rizzo
12.09	Evoked potentials during complex endovascular procedures Speaker: Gustavo S. Oderich Discussant: Vittorio Dorrucci
12.16	Preconditioning by segmental artery embolization to prevent SCI with endovascular TAAA repairs Speaker: Andrej Schmidt Discussant: Domenico Benevento
12.23	How to stage complex endo procedures to prevent SCI Speaker: Tara M. Mastracci Discussant: Pasqualino Sirignano
12.30	Old and new methods to fight SCI in open and endovascular complex aortic interventions Speaker: Germano Melissano Discussant: Firas F. Mussa
12.37	Point of care based transfusion protocol in patients undergoing open thoraco-abdominal aortic aneurysm open repair Speaker: Fabrizio Monaco Discussant: Giovanni Tinelli



 \odot Speakers are allowed 5 minutes for their presentation and Discussant 1 minute for their comment



15.28	SESSION 18 AORTIC VALVE	16.40-16.49	Winners of the Young Investiga
	& ASCENDING AORTA Moderators: Ottavio Alfieri, Lorenzo Menicanti, Francesco Musumeci	16.50-17.05	KEYNOTE LECTU Eric Verhoeven Technical lesson complex aortic e
15.29	Autologous aortic valve reconstruction with glutaraldehyde-treated autologous pericardium Speaker: Shigeyuki Ozaki Discussant: Pierluigi Stefano		1
15.36	Mechanical or biological prosthesis in young patients in the TAVI era Speaker: Lorenzo Menicanti Discussant: David Ferrara		A.
15.43	Aortic valve repair in bicuspid valve, new frontiers Speaker: Hans-Joachim Schäfers Discussant: Paolo Denti		
15.50	New aortic annuloplasty ring for aortic valve repair Speaker: Michele De Bonis Discussant: Heinz G. Jakob		
15.57	Borderline aortic dilatation: when should we operate on? Speaker: Carlo Antona Discussant: Giampiero Esposito		
16.04	Ross operation in paediatric age Speaker: Alessandro Frigiola Discussant: Francesco Musumeci		
16.11	Prosthetic valve sparing aortic root replacement - tips & tricks Speaker: Bashi V. Velayudhan Discussant: Elisabetta Lapenna		
16.18	Sleeve operation an alternative solution for aortic root repair; when and why Speaker: Amando Gamba Discussant: Andrea Blasio		
16.25	Personalised External Aortic Root Support (PEARS) in Marfan Syndrome Speaker: John Pepper Discussant: Andrea Giacomini		A States and
16.32-16.39	Round table/Discussion	T	

	Young Investigators Competition	
17.05	KEYNOTE LECTURE IX Eric Verhoeven	
	Technical lessons learned in over 1000 complex aortic endovascular procedures	



17.06	SESSION 19 CAROTID II Moderators: Andrea Gaggiano, Andrej Schmidt, Francesco Stillo	17.55	SESSION 20 MISCELLANEA II Moderators: Laurent Chiche, Benjamin Chua, Raul E. Mattassi
17.07	General Anesthesia with Intra-operative Awakening (G.A.I.A.) in carotid endarterectomy Speaker: Giancarlo Accarino	17.56	Contrast-less complex aortic endovascular repair Speaker: Nilo J. Mosquera Arochena
17.13	Fast-track carotid endarterectomy: 3 years clinical experience	18.02	The treatment of vascular malformations of the limbs Speaker: Bruno Amato
17.19	Speaker: Efrem Civilini Takayasu's arteritis Speaker: James Tunnicliffe	18.08	Vascular malformations: tailored treatment strategies Speaker: Benjamin Chua
17.25	CAS in symptomatic patients: experience with the new stents Speaker: Domenico Alberti	18.14	Management of complex arterio-venous malformations with severe worsening evolution Speaker: Raul E. Mattassi
17.31	Double antiplatelet therapy during carotid stenting Speaker: Giovanni Nano	18.20	Carotid body tumors: surgical tips & tricks Speaker: Laurent Chiche
17.37	Is there still a role for simultaneous coronary and carotid revascularization? Speaker: Raoul Borioni	18.26	Carotid body tumor: beyond Shamblin classification Speaker: Raffaello Dallatana
17.43	Timing and indications for open carotid surgery in symptomatic patients Speaker: Raffaella Berchiolli	18.32-18.39	Round table/Discussion
17.49-17.54	Round table/Discussion	18.40-18.45	Closing remarks



THE "WORLD CLASS" KEYNOTE LECTURES





BENJAMIN W. STARNES

I: THURSDAY, DECEMBER 13[™] H.15.45-16.00

- "Ruptured aneurysm protocol. Lessons from a busy aortic center"
- Professor and Chief, Division of Vascular Surgery, University of Washington
- Chief of Vascular and Endovascular Surgery, Harborview Medical Center
- The Alexander Whitehill Clowes, MD Endowed Chair in Vascular Surgery
- Vice Chair, Department of Surgery, University of Washington



MICHEL S. MAKAROUN

II: THURSDAY, DECEMBER 13TH H.18.30-18.45

"Open conversion for failed EVAR"

- Co-Director, UPMC Heart and Vascular Institute
- Professor and UPMC Chair, Division of Vascular Surgery
- Professor of Surgery and Clinical Translational Research at the University of Pittsburgh
- President, Society for Vascular Surgery (SVS)



ALAN LUMSDEN

III: FRIDAY, DECEMBER 14TH H.10.30-10.45

"Imaging for advanced aortic interventions"

- Walter W. Fondren III Chair, MD of the Houston Methodist DeBakey Heart & Vascular Center
- Chair of the Department of Cardiovascular Surgery at Houston Methodist Hospital
- He has contributed more than 200 papers to the medical literature, as well as numerous abstracts, books, and book chapters



GUSTAVO S. ODERICH

IV: FRIDAY, DECEMBER 14TH H.13.00-13.15

"Complex endovascular repair"

- Professor of Surgery Chair, Division of Vascular and Endovascular Surgery
- Director of Aortic Center, Program Director for Vascular Training
- Associate Editor, Annals of Vascular Surgery
- Author of more than 500 peer-reviewed articles, abstracts, book chapters, editorials
- Roy Greenberg SVS Lecturer
- Author of the best-selling book: "Endovascular Aortic Repair: Current Techniques with Fenestrated, Branched and Parallel Stent-Grafts"

GERMANO MELISSANO

V: FRIDAY, DECEMBER 14[™] H.17.04-17.19

"The STABILISE technique for acute/subacute Type B dissection"

- Associate Professor of Vascular Surgery, "Vita-Salute" San Raffaele University, Milano Italy
- Distinguished Visiting Professor Stanford University and Washington University
- Presidential Guest Lecturer at the Western Society for Vascular Surgery
- Honorary Member of the Society for Clinical Vascular Surgery
- Co-founder and Co-chairman of the International Congress: "Aortic Surgery How to do it"





ALBERTO CORSINI

VI: FRIDAY, DECEMBER 14[™] H.18.55-19.10

"Cholesterol, arterial inflammation and destabilization of atherosclerotic plague: new indications and new weapons"

- Full Professor of Pharmacology Chair of the Department of Pharmacological and Biomolecular Sciences, University of Milano
- Member of the Executive Committee of the Italian Society for the Study of Atherosclerosis
- Participation to the Editorial Board of: Clinical Therapeutics, Cardiovascular Drug and Therapy, Pharmacological Research, Cancer and Aging

JAMES H. BLACK III

VII: SATURDAY, DECEMBER 15TH H.10.20-10.35

"Surgical issues involving portal vein and IVC"

- Chief, Division of Vascular Surgery and Endovascular Therapy, Johns Hopkins Hospital
- David Goldfarb, MD Endowed Research Professor, Johns Hopkins School of Medicine
- President-Elect, Vascular and Endovascular Surgery Society
- Distinguished Fellow, Society for Vascular Surgery

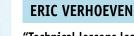


JOSEPH S. COSELLI

VIII: SATURDAY, DECEMBER 15TH H.13.25-13.40

"Aortic arch repair"

- Professor and Chief of Division of Cardiothoracic Surgery, Michael E. DeBakey Department of Surgery at Baylor College of Medicine
- Chief of Adult Cardiac Surgery at the Texas Heart Institute
- Past President, the American Association for Thoracic Surgery, the Denton A. Cooley Cardiovascular Surgical Society, the Southern Thoracic Surgical Association, the Michael E. DeBakey International Surgical Society and the Texas Surgical Society
- Recipient of: Antoine Marfan Award, Francis Robicsek Award, Michael E. DeBakey Excellence in Research Award



IX: SATURDAY, DECEMBER 15TH H.16.50-17.05

"Technical lessons learned in over 1000 complex aortic endovascular procedures"

- University Professor of Vascular Surgery, Klinikum Nuremberg, Paracelsus Medical University Nuremberg, Germany
- Professor of Vascular Surgery, University of Leuven, Belgium
- Professor of Surgery, University of Lisbon, Portugal







HTDI 2018 scientific program will include several stimulating and innovative workshops.

If you wish to participate, please note that:

- Registration to the meeting is mandatory to attend the workshops;
- The attendance to the workshops is free for all individuals registered to the meeting (no additional charge);
- To attend any workshop, it is mandatory to register online at www.aorticsurgery.it;
- The number of places for each workshop is limited. Registration to the workshops will be on a *"first come, first served"* basis.



PARACELSO ROOM 2

HANDS-ON WORKSHOP ON SIMULATORS Aortic arch debranching and repair

Practical course aimed at providing useful advice to those vascular and cardiac surgeons who want to deal with the aortic arch pathology.

Dec. 13th | 08.00-11.00 (1st Session) Dec. 13th | 12.00-15.00 (2nd Session)

CONVENORS

Daniele Mascia, Paola Redaelli, Alessandro Verzini

OBJECTIVES

The training will be focused on lifelike cases performed on pulsatile models and will give the opportunity to acquire manual and cognitive competences.

TOPICS

- Aortic arch clamping for SAT rerouting
- Aortic debranching
- Tailored-grafts for debranching setting-up

TARGET AUDIENCE

- Cardiac surgeons
- Vascular surgeons

NUMBER OF PARTICIPANTS

• 4 for each session

IN COLLABORATION WITH

GETINGE 🗱

NINA ROOM

HANDS-ON WORKSHOP ON SIMULATORS Turning REVAR into an elective EVAR Workshop aimed at improving the outcomes of treatment of RAAA.

Dec. 13th | 08.00-12.00 (1st Session) Dec. 15th | 07.45-12.45 (2nd Session)

CONVENORS

Fernando Gallardo Pedrajas, Hunor Szekessy, Isabelle Van Herzeele, Zoran Rancic, Ruy Fernandes e Fernandes, Barend Mees, David Pakeliani, Felice Pecoraro, Anders Wanhainen

OBJECTIVES

During the workshop participants will be able to treat a simulated RAAA by endovascular means under close supervision. The importance of the TEAM approach to manage RAAA successfully will be demonstrated and discussed.

TOPICS

- RAAA protocol including permissive hypotension
- Procedural steps for endoclamping
- REVAR using the double balloon technique
- TEAM approach during RAAA management

TARGET AUDIENCE

- Vascular surgeons
- Vascular surgery residents

NUMBER OF PARTICIPANTS

12 for each session

IN COLLABORATION WITH

Medtronic





PARACELSO ROOM 1

HANDS-ON WORKSHOP ON SIMULATORS Open AAA repair

Practical course aimed at providing the skills for the surgical treatment of AAA.

Dec. 13th | 08.00-11.00 (1st Session) Dec. 13th | 12.00-15.00 (2nd Session)

CONVENORS

Daniele Mascia, Alessandro Alessi Innocenti, Franco Codispoti, Marco Franchin, Giorgio Poletto

OBJECTIVES

The training will be focused on lifelike cases performed on pulsatile models and will give the opportunity to acquire manual and cognitive competences. It will be structured on a step-by-step learning of basic and complex techniques under the supervision of experienced tutors.

TOPICS

- Aorto-aortic bypass
- Supra renal clamping with renal perfusion
- Inferior mesenteric artery reimplantation

TARGET AUDIENCE

- Vascular surgeons
- Vascular surgery residents

NUMBER OF PARTICIPANTS

• 16 for each session

IN COLLABORATION WITH



ARRHYTHMOLOGY ROOM

WORKSHOP Advanced Aortic Procedure -Italian Expert Meeting (IEM) f-EVAR & b-EVAR: how to do it.

Dec. 13th | 10.00-13.00

CONVENORS

Mauro Gargiulo, Massimo Lenti, Germano Melissano, Carlo Pratesi

OBJECTIVES

At the end of the workshop participants will be able to better understand the recent developments in the treatment of complex aortic pathologies with fenestrated and branched endografts.

TOPICS

- Solutions to serious complications after complex f-EVAR/b-EVAR
- How to prevent SCI
- Prevention of complications in organ hypoperfusion
- Technical aspects of the procedures

TARGET AUDIENCE

- Vascular surgery specialists
- Vascular surgery residents

NUMBER OF PARTICIPANTS

By invitation only

NINA ROOM

HANDS-ON WORKSHOP ON SIMULATORS EVAR

Training on endovascular basics for treatment of AAA.

Dec. 13th | 13.00-15.00 (1st Session) Dec. 13th | 16.00-18.00 (2nd Session)

CONVENORS

Luca Bertoglio, Emiliano Chisci, Aaron Fargion, Enrico Gallitto, Matteo Orrico, Sara Segreti

OBJECTIVES

The aim of this course is to train young vascular surgeons on endovascular basics of standard treatment of AAA and give them access to simulators in order to improve their skills in a practical and modern way. The course is structured on a step-by-step learning of basic and complex techniques, under the supervision of experienced tutors.

TOPICS

- How to choose the correct graft
- What is needed to perform an EVAR
- How to do EVAR (Simbionix simulator)

TARGET AUDIENCE

- Vascular surgeons
- Vascular surgery residents

NUMBER OF PARTICIPANTS

• 12 for each session

IN COLLABORATION WITH

Medtronic





PINTA ROOM

WORKSHOP How to write a paper... that gets published

How to approach scientific paper and publishing process, in order to be published on the best peer-reviewed journals, taught by the Editors.

Dec. 14th | 08.00-10.00

CONVENORS

James H. Black III, Piergiorgio Cao, Nabil Chakfè, Florian Dick, Olivier A. Goëau-Brissonière, Philippe Kolh, Janet Powell, Eric Verhoeven

OBJECTIVES

To get your research published in a scientific journal not only you must have something important to say but you must also know how to present it. Reviewers want to be able to assess quickly whether a paper is worthy of publication and the structure and readability of the paper is immensely important.

TOPICS

- How to approach the various sections of a scientific paper - abstract, introduction, methods, results, discussion and references
- How to write case reports and reviews
- The publishing process the role of the editor, assessor, publisher, house style and electronic publishing

TARGET AUDIENCE

• Medical doctors

NUMBER OF PARTICIPANTS

• 20

UNIVERSITY ROOM 1

HANDS-ON WORKSHOP ON SIMULATORS For AAA and Iliac Branched Devices platform

Endovascular treatment for the aorto-iliac aneurysmatic pathology.

CONVENORS

Michele Antonello, Gian Luca Canu, Emiliano Chisci, Carlo Coscarella, Rocco Giudice, Giacomo Isernia, Sergio Losa, Claudio Novali, Gioele Simonte, Filippo Turini

OBJECTIVES

The aim of the workshop is to develop the technical skills of the participants, in order to achieve a successful endovascular treatment for the aorto-iliac aneurysmatic pathology with a preservation of the internal iliac artery through the implantation of a branched stent-graft.

TOPICS

- Evaluate the characteristics of the AAA + IBD platform
- Correctly plan and size an AAA + IBD procedure according to the IFU
- Implant the devices with an electronic simulator in order to identify all the respective procedural steps
- Review the procedure performed with a Q&A session with the tutors

TARGET AUDIENCE

Medical doctors

NUMBER OF PARTICIPANTS

4 for each session

IN COLLABORATION WITH

CryoLife JOTEC'

PARACELSO ROOM

HANDS-ON WORKSHOP Foam sclerotherapy: from aesthetic to functional disease

An interactive (theoretical and practical) workshop regarding advanced techniques to perform foam sclerotherapy.

Dec. 14th | 08.00-10.00 (1st Session) Dec. 14th | 10.45-12.45 (2nd Session)

CONVENORS

Marcelo Liberato de Moura, Attilio Cavezzi

OBJECTIVES

At the end of the course participants will be able to safety and effectively perform foam sclerotherapy in daily practice.

TOPICS

- Aesthetic phlebology
- Compression therapy (Post-procedure; C1 to C6)
- Catheter, tumescence and irrigation in saphenous treatment
- Venous Ulcer Treatment Protocol
- Practical workstation

TARGET AUDIENCE

- Vascular surgeons
- Angiologists
- Vascular surgery residents

NUMBER OF PARTICIPANTS

• 10 for each session

PINTA ROOM

WORKSHOP Understanding Professional Guidelines

How do international Society Guidelines affect our everyday clinical practice.

Dec. 14th | 10.45-12.45

CONVENORS

Piergiorgio Cao, Nabil Chakfè, Ronald L. Dalman, Sebastian Debus, Vicente Riambau, Melina Vega de Céniga, Fabio Verzini, Anders Wanhainen

OBJECTIVES

The convenors have been personally involved in writing Society Guidelines both in Europe and in North America; they will share with the participants this exiting experience, highlighting what should be kept in mind from these important documents in everyday practice.

TOPICS

- Methodology: how ESVS guidelines are constructured
- Overview in current activities and visions in ESVS
- The rules of implementation, how to put them in practice
- Lessons learnt from ESVS guidelines for descending thoracic aorta, abdominal aorta, carotid and infections.

TARGET AUDIENCE

• Medical doctors

NUMBER OF PARTICIPANTS

• 20



PINTA ROOM

WORKSHOP Negative pressure therapy in vascular surgery

Negative pressure: from prevention of surgical wounds complications in high risk patients to management of surgical complications. Is there a rationale of treatment?

Dec. 14th | 14.30-16.30

CONVENORS

Alessandro Corsi, Gaetano De Angelis, Ornella Forma, Giulia Vidotto

OBJECTIVES

At the end of the course participants will be able to understand the importance of using the negative pressure to treat surgical wounds and how adaptable is this treatment in different patients.

TOPICS

- Vascular wounds
- Complications in vascular wounds
- NPWT

TARGET AUDIENCE

- Vascular surgeons
- Vascular surgery residents

NUMBER OF PARTICIPANTS

• 10

PARACELSO ROOM

HANDS-ON WORKSHOP Peripheral revascularization with the Omniflow graft Practical course aimed at providing the

skills for the surgical treatment of peripheral artery diseases with the Omniflow graft.

Dec. 14th | 14.30-16.30

CONVENOR Enrico Rinaldi

OBJECTIVES

The training will be focused on lifelike cases performed on models. It will be structured on a step-by-step learning of different techniques under the supervision of experienced tutors. At the end of the course participants will be able to use the Omniflow graft for peripheral revascularization.

TOPICS

- Surgical treatment for peripheral artery diseases
- How to prepare the Omniflow graft
- When and how to use the Omniflow graft for peripheral revascularization

TARGET AUDIENCE

- Vascular surgeons
- Vascular surgery residents

NUMBER OF PARTICIPANTS

• 4

IN COLLABORATION WITH



PARACELSO ROOM

HANDS-ON WORKSHOP Carotid endarterectomy

Practical course aimed at providing the skills for the surgical treatment of carotid endarterectomy.

Dec. 14th | 17.15-18.30

CONVENOR

Enrico Rinaldi

OBJECTIVES

The training will be focused on lifelike cases performed on models and will give the opportunity to acquire manual and cognitive competences. It will be structured on a step-by-step learning of basic and complex techniques under the supervision of experienced tutors. At the end of the course participants will be able to perform different techniques of carotid endarterectomy on models.

TOPICS

- Surgical treatment for carotid artery stenosis
- Different techniques of carotid endarterectomy

TARGET AUDIENCE

- Vascular surgeons
- Vascular surgery residents

NUMBER OF PARTICIPANTS

• 4

IN COLLABORATION WITH



Your Peripheral Vision'







PARACELSO ROOM

HANDS-ON WORKSHOP New frontiers in the treatment of DVT: from pharmacological therapy to endovascular treatment Indications, techniques, tips & tricks and current evidence.

Dec. 15th | 08.00-10.00

CONVENORS

Domenico Baccellieri, Marzia Lugli

OBJECTIVES

At the end of the course participants will be able to identify ideal cases for stenting, to perform stenting procedures, to build a deep vein reconstructive center.

TOPICS

- Definition, etiology and pathophysiology of venous obstruction
- Current guidelines for DVT treatment
- How to build deep vein reconstructive center
- Indication and patients selection for stenting
- Materials, tips & tricks for venous recanalization
- Stenting in post-thrombotic syndrome
- Stenting in NIVL

TARGET AUDIENCE

- Vascular surgeons
- Angiologists
- Vascular surgery residents

NUMBER OF PARTICIPANTS

• 15

IN COLLABORATION WITH

VASCULAR SURGERY OUTPATIENT CLINIC

HANDS-ON WORKSHOP Carotid duplex ultrasound

Practical execution of carotid duplex ultrasound on pathological patients. Evaluation of carotid plaque. Study of the flow and percentage of stenosis. The vertebral artery and pathological findings.

Dec. 15th | 08.00-10.00

CONVENORS

Domenico Astore, Diletta Loschi

OBJECTIVES

At the end of the workshop participants will be able to perform carotid duplex ultrasound.

TOPICS

- What is the PRF and how to adjust it
- How to correct the aliasing
- Steering and theta angle
- IMT and how it can be calculated
- Echogenicity and regularity of plaque surface
- Diameter of stenosis: morphological and fluximetric criteria
- Vertebral flow: subclavian steel, hypoplasia, distal occlusion, stenosis

TARGET AUDIENCE

- Vascular surgeons
- Angiologists
- Cardiologists
- General surgeons
- Vascular surgery residents

NUMBER OF PARTICIPANTS

• 5

VASCULAR SURGERY OUTPATIENT CLINIC

HANDS-ON WORKSHOP Venous duplex ultrasound

Practical execution of venous duplex ultrasound on pathological patients. Evaluation of deep venous circle. Great and short saphenous vein incompetence. Venous mapping of the lower limb.

Dec. 15th | 10.45-12.45

CONVENORS

Federico Annoni, Matteo Bossi

OBJECTIVES

At the end of the workshop participants will be able to perform venous duplex ultrasound.

TOPICS

- What is the PRF and how to adjust it
- How to correct the aliasing
- Steering and theta angle
- DVT and CUS
- Post thrombotic syndrome
- Great and short saphenous vein incompetence
- Perforating vein incompetence
- Venous mapping of the lower limb

TARGET AUDIENCE

- Vascular surgeons
- Angiologists
- General surgeons
- Vascular surgery residents

NUMBER OF PARTICIPANTS

• 5

PINTA ROOM

WORKSHOP Deep Venous Thrombosis

Treating Deep Venous Thrombosis - Advances and challenges.

Dec. 15th | 10.45-12.45

CONVENOR Armando Mansilha

OBJECTIVES

At the end of the course participants will be able to better understand the recent developments in the treatment of deep venous thrombosis on acute phase, for how long to extend the anticoagulation, prevention of recurrence and post-thrombotic syndrome, chronic venous outflow obstruction and venous stenting.

TOPICS

- Acute and extended treatment
- Efficacy and safety of DOACs
- Thrombophilia screening
- Venous stenting

TARGET AUDIENCE

- Vascular surgeons
- Vascular surgery residents

NUMBER OF PARTICIPANTS

• 15



PARACELSO ROOM

HANDS-ON WORKSHOP New solutions for venous disease Radiofrequency ablation, glue, venous stentina.

Dec. 15th | 10.45-12.45

CONVENORS

Domenico Baccellieri, Marzia Lugli

OBJECTIVES

At the end of the course participants will be able to identify ideal cases for radiofrequency ablation, glue occlusion of saphenous trunks, treatment of deep venous obstructions.

TOPICS

- Current evidence for RFA
- RFA of great saphenous vein
- RFA of small saphenous vein
- RFA of perforating veins
- Glue occlusion Venous stenting
- Cannulation
- Tips & tricks for complex cases

TARGET AUDIENCE

- Vascular surgeons
- Angiologists
- Vascular surgery residents

NUMBER OF PARTICIPANTS

• 15

IN COLLABORATION WITH

Medtronic

PINTA ROOM

HANDS-ON WORKSHOP ON SIMULATORS When varicose veins are only the tip of the iceberg Varicose veins and correlated deep venous disorders.

Dec. 15th | 14.30-16.30

CONVENORS

Oscar Maleti, Marzia Lugli

OBJECTIVES

At the end of the course participants should be aware about deep venous obstruction and reflux correction and have knowledge on IVUS technique.

TOPICS

- How to evaluate superficial incompetence and associated deep venous disorders
- How to treat venous obstruction
- Vein stenting: how to start
- IVUS: understanding the images. How to do it
- Deep venous reflux correction:
- understanding the different kinds of procedures

TARGET AUDIENCE

- Vascular surgeons
- Vascular surgery residents

NUMBER OF PARTICIPANTS

• 8

PARACELSO ROOM

HANDS-ON WORKSHOP Graduated compression for vein and lymphatic disease Evidence based session on graduated compression.

Dec. 15th | 14.30-16.30

CONVENORS Domenico Baccellieri, Sergio Gianesini

OBJECTIVES

Participants will receive recent update on current evidence in compression and at the end of the course will be able to perform compressive therapies for vein and lymphatic diseases, to decide pressure and stiffness.

TOPICS

- Current evidence for compression
- Instruction for right compression
- Pressure and stiffness
- Adjustable velcro devices
- Hands-on compression

TARGET AUDIENCE

- Vascular surgeons
- Angiologists
- Vascular surgery residents

NUMBER OF PARTICIPANTS

• 20

IN COLLABORATION WITH









LOC	AL
Luca Apruzzi	Ornella Forma
Domenico Astore	Andrea Giacomini
Domenico Baccellieri	Alessandro Grandi
Alessandro Bandiera	Giuseppe Iaci
Luca Bertoglio	Andrea L. Kahlberg
Francesca Bianchi	Elisabetta Lapenna
Andrea Blasio	Diletta Loschi
Matteo Bossi	Daniele Mascia
Nicola Buzzatti	Germano Melissano
Angelo Carretta	Andrea Melloni
Niccolò Carta	Fabrizio Monaco
Alessandro Castiglioni	Giampiero Negri
Roberto Chiesa	Paolo Parise
Giuseppe Cilli	Paola Redaelli
Gaetano De Angelis	Enrico Rinaldi
Michele De Bonis	Riccardo Rosati
Francesco De Cobelli	Massimo Venturini
Ubaldo Del Carro	Alessandro Verzini
Paolo Denti	Giulia Vidotto
David Ferrara	

ITALIA	AN
Giancarlo Accarino Salerno	Laura Capoccia Roma
Domenico Alberti Roma	Maurizio Cariati Milano
Alessandro Alessi Innocenti Firenze	Gianpaolo Carrafiello Milano
Bruno Amato Napoli	Patrizio M. Castelli Varese
Federico Annoni Milano	Attilio Cavezzi San Benedetto del Tronto AP
Carlo Antona Milano	Emiliano Chisci Firenze
Michele Antonello Padova	Efrem Civilini Rozzano MI
Andrea Ascoli Marchetti Roma	Franco Codispoti Roma
Guido Bajardi Palermo	Giovanni Colacchio Acquaviva delle Fonti BA
Vittorio Baratta Cremona	Alessandro Corsi Firenze
Domenico Benevento Siena	Alberto Corsini Milano
Raffaella Berchiolli Pisa	Carlo Coscarella Roma
Stefano Bonardelli Brescia	Emidio Costantini Busto Arsizio VA
Maria Grazia Bordoni Rozzano MI	Raffaello Dallatana Milano
Raoul Borioni Roma	Gianmarco de Donato Siena
Umberto M. Bracale Napoli	Ruggero De Paulis Roma
Stefano Camparini Cagliari	Roberto Di Bartolomeo Bologna
Gian Luca Canu Sondrio	Luca di Marzo Roma





ITALI/	AN
Vittorio Dorrucci Mestre VE	Luca Garriboli Negrar VR
Giampiero Esposito Bari	Roberto Gattuso Roma
Gian Franco Fadda Nuoro	Guido Gelpi Milano
Gianluca Faggioli Bologna	Stefano Gennai Modena
Aaron Fargion Firenze	Sergio Gianesini Ferrara
Fiore Ferilli Terni	Alessia Giaquinta Catania
Mauro Ferrari Pisa	Rocco Giudice Roma
Ciro Ferrer Roma	Bruno Gossetti Roma
Marco Franchin Varese	Franco Grego Padova
Antonio Freyrie Parma	Giulio Illuminati Roma
Paolo Frigatti Udine	Francesco Intrieri Cosenza
Dalmazio Frigerio Vimercate MB	Arnaldo Ippoliti Roma
Alessandro Frigiola San Donato Milanese MI	Luigi Irace Roma
Alberto Froio Monza	Giacomo Isernia Perugia
Andrea Gaggiano Torino	Antonio Maria Jannello Negrar VR
Enrico Gallitto Bologna	Gaetano La Barbera Palermo
Amando Gamba Lecco	Gaetano Lanza Castellanza VA
Mauro Gargiulo Bologna	Massimo Lenti Perugia

ITALIAN

Sergio Losa	Giancarlo Palasciano
Sesto San Giovanni MI	Siena
Marzia Lugli	Domenico Palombo
Modena	Genova
Oscar Maleti	Bianca Pane
Modena	Genova
Nicola Mangialardi	Felice Pecoraro
Roma	Palermo
Enrico M. Marone	Flavio Peinetti
Pavia	Aosta
Raul E. Mattassi	Gabriele Piffaretti
Castellanza VA	Varese
Lorenzo Menicanti	Alessandro Pini
San Donato Milanese MI	Milano
Roberto Mezzetti	Giorgio Poletto
Zingonia - Osio Sotto BG	Rozzano MI
Stefano Michelagnoli	Carlo Pratesi
Firenze	Firenze
Pietro Mingazzini	Giovanni Pratesi
Garbagnate Milanese MI	Roma
Irene Morelli	Raffaele Pulli
Pordenone	Bari
Claudio Muneretto	Mauro Rinaldi
Brescia	Torino
Francesco Musumeci	Luigi Rizzo
Roma	Roma
Giovanni Nano	Sonia Ronchey
San Donato Milanese MI	Roma
Franco Nessi	Denis C. Rossato
Torino	Torino
Claudio Novali	Carlo Ruotolo
Cuneo	Napoli
Matteo Orrico	Claudio F. Russo
Roma	Milano
Davide Pacini	Erica Rurali
Bologna	Milano



Roma



ITALIAN **Enrico Sbarigia** Francesco Stillo Roma Roma Alberto Scuro Francesco Talarico Palermo Verona Sara Segreti Maurizio Taurino San Donato Milanese MI Roma Francesco Setacci Giovanni Tinelli Sesto San Giovanni MI Roma **Roberto Silingardi** Santi Trimarchi Modena Milano **Gioele Simonte** Yamume Tshomba Perugia Roma Pasgualino Sirignano Filippo Turini Roma Firenze Anna Maria Socrate Pierfrancesco Veroux Legnano MI Catania Francesco Speziale Fabio Verzini Roma Torino Francesco Spinelli Adriana Visonà Castelfranco Veneto TV **Rita Spirito** Paolo Zamboni Milano Ferrara Pierluigi Stefano Firenze

Jean-Marc Alsac Paris, France

Leo A. Bockeria Moscow, Russia

Ludovic Canaud Montpellier, France

Nabil Chakfé Strasbourg, France

Laurent Chiche Paris, France

Marc Coggia Boulogne-Billancourt, France

Tina Cohnert Graz, Austria

Martin Czerny Freiburg, Germany

Lazar B. Davidovic Beograd, Serbia

Gert de Borst Utrecht, The Netherlands

Sebastian Debus Hamburg, Germany

Florian Dick St. Gallen, Switzerland

Christian D. Etz Leipzig, Germany

Ruy Fernandes e Fernandes Lisboa, Portugal

Jorge Fernandez Noya Santiago de Compostela, Spain

Fernando Gallardo Pedrajas Marbella, Spain

Athanasios D. Giannoukas Larissa, Greece

Olivier A. Goëau-Brissonnière Boulogne-Billancourt, France

EUROPEAN

Alison Hallidav Oxford, UK

Stéphan Haulon Paris, France

Michael J.H.M. Jacobs Maastricht, The Netherlands

Heinz G. Jakob Essen, Germany

Piotr Kasprzak Regensburg, Germany

Tilo Kölbel Hamburg, Germany

Philippe Kolh Liège, Belgium

Igor Koncar Beograd, Serbia

Álvaro Laranieira Santos Lisboa, Portugal

Armando Mansilha Porto, Portugal

Tara M. Mastracci London, UK

Barend Mees Maastricht, The Netherlands

Luís Mendes Pedro Lisboa, Portugal

Bijan Modarai London, UK

Nilo J. Mosquera Arochena Santiago de Compostela, Spain

Auna Ye Oo London, UK

David Pakeliani Zürich, Switzerland

Giuseppe Panuccio Münster, Germany





EUROPEAN

John Pepper London, UK

Janet Powell London, UK

Zoran Rancic Zürich, Switzerland

Vicente Riambau Barcelona, Spain

Natzi Sakalihasan Liège, Belgium

Hans-Joachim Schäfers Homburg/Saar, Germany

Andrej Schmidt Leipzig, Germany

Hunor Szekessy Zürich, Switzerland **Giovanni Torsello** Münster, Germany

Nikolaos Tsilimparis Hamburg, Germany

Isabelle Van Herzeele Gent, Belgium

Melina Vega de Céniga Galdakao-Usansolo, Spain

Eric Verhoeven Nürnberg, Germany

Frank Vermassen Gent, Belgium

Anders Wanhainen Uppsala, Sweden

Mark Whiteley London, UK

INTERNATIONAL

James H. Black III Baltimore, MD - USA

Benjamin Chua Singapore

Joseph S. Coselli Houston, TX - USA

Ronald L. Dalman Stanford, CA - USA

Marcelo Ferreira Rio de Janeiro, RJ - Brazil

Mohamed Hosny Cairo, Egypt

Karaoglan Liberato de Moura Salvador, BA - Brazil

Marcelo Liberato de Moura Salvador, BA - Brazil

Armando C. Lobato São Paulo, SP – Brazil

Alan Lumsden Houston, TX - USA Michel S. Makaroun Pittsburgh, PA - USA

Erica Mitchell Portland, OR - USA

Firas F. Mussa Columbia, SC - USA

Gustavo S. Oderich Rochester, MN - USA

Shigeyuki Ozaki Tokyo, Japan

Chang Shu Beijing, China

Benjamin W. Starnes Seattle, WA - USA

James Tunnicliffe Cape Town, South Africa

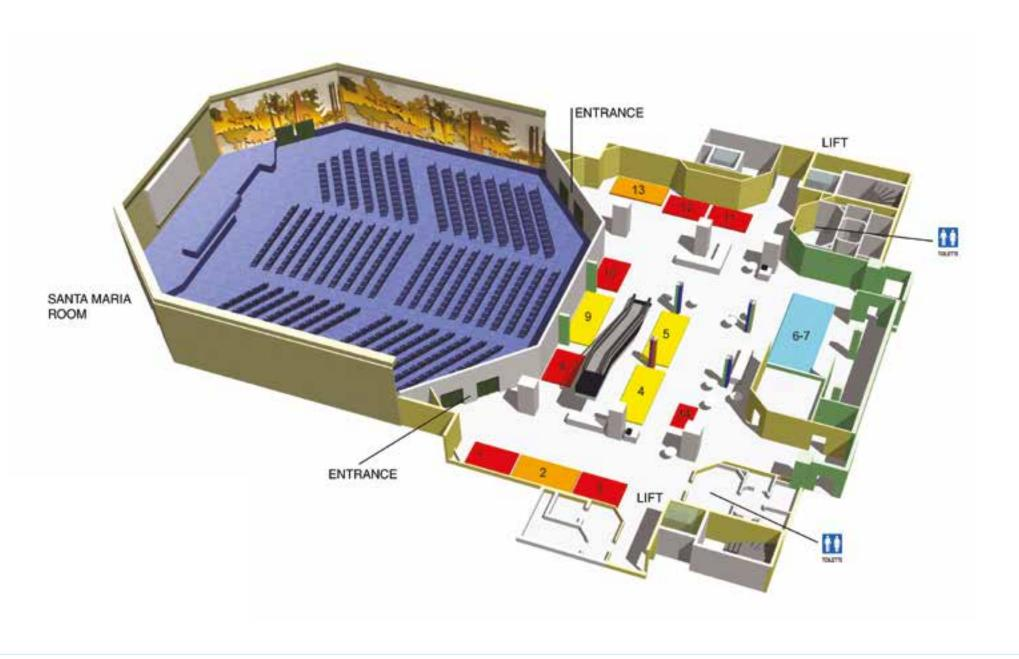
Bashi V. Velayudhan Chennai, India

Arno von Ristow Botafogo, RJ - Brazil

HONORARY		
Ottavio Alfieri	Giovanni Gandini	
Milano, Italy	Torino, Italy	
Angelo Argenteri	Wilhelm Sandmann	
Milano, Italy	Duisburg, Germany	
Piergiorgio Cao	Carlo Setacci	
Roma, Italy	Siena, Italy	
Gianpaolo Cornalba	Giovanni Simonetti	
Milano, Italy	Roma, Italy	

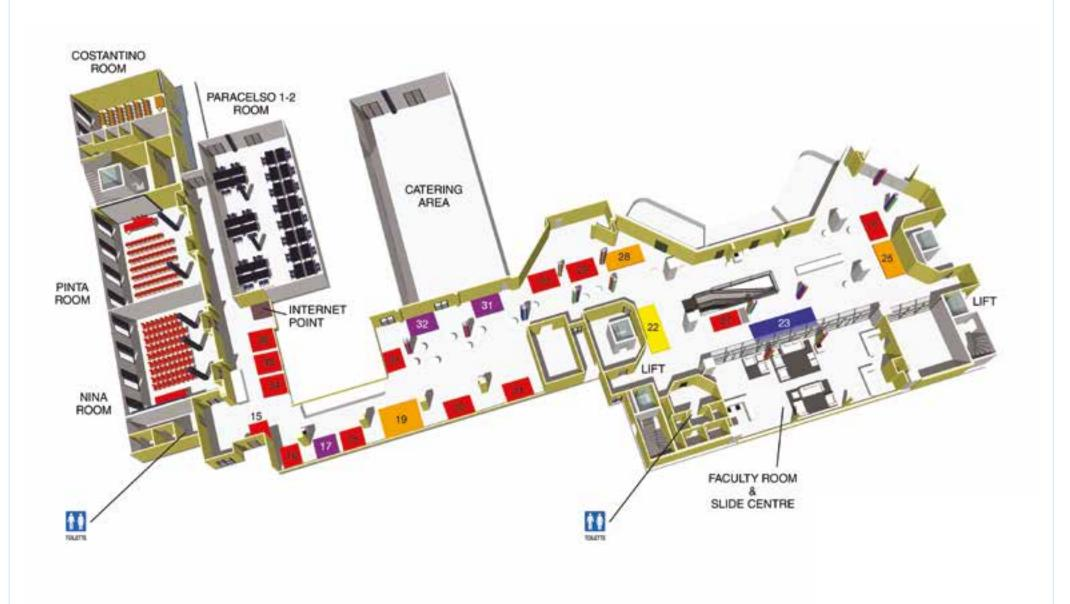














USEFUL INFORMATION

Venue San Raffaele Congr	ess Centre
Address	Via Olgettina 58 20132 Milano IT
Airports	Milano Linate (MIL) - 7 km. Milano Malpensa (MXP) - 50 km. Orio al Serio (BGY) - 45 km.
Railway Stations	Milano Centrale - 8 km. Milano Cadorna - 11 km. Milano Garibaldi - 10 km.
Subway	Green line - Cascina Gobba station People mover shuttle to San Raffaele Hospital
Bus	Line 925 (3 rd stop)
Parking	indoor and outdoor pay parkings



Organising Secretariat

Acheloís - Professional Congress Organiser Via Olgettina 58 - 20132 Milano IT

Sponsors management Elena Del Boca ♥ +39 02 2643 2454 ♥ elena.delboca@achelois.eu

Stefania Grassi +39 02 2643 3700

USEFUL INFORMATIO

stefania.grassi@achelois.eu

Registration

To register, please visit the official website www.aorticsurgery.it

	BEFORE OCTOBER 7 th , 2018	AFTER OCTOBER 7 th , 2018
STANDARD RATE	€ 488,00	€ 585,00
MEMBERS *	€ 400,00	€ 488,00
REDUCED RATE **	€ 400,00	€ 488,00
PERFUSIONISTS	€ 100,00	€ 210,00
STUDENTS & RESIDENTS ***	free of charge	free of charge

VAT INCLUDED

Members of

Italian Society for Vascular and Endovascular Surgery (SICVE), Société de Chirurgie Vasculaire et Endovasculaire de Langue Française (SCVE), European Society for Cardiovascular and Endovascular Surgery (ESCVS), Sociedade Brasileira de Angiologia e Cirurgia Vascular (SBACV), Italian Society for Cardioz Surgery (SICCH), Italian Association of Cardiothoracic Anesthesiologists (ITACTA), Italian College of Interventional Radiology (ICIR)

** Registered participants to 2018 edition of Aortic Live, CICE, CIV-World, EVC, Imac, LINC, Porto Vascular Conference, SITE, VeithSymposium, (attendance certificate is required)

*** A certification from the Institute will be requested

CME Accreditation

HTDI 2018 is accredited by the Italian Ministry of Health with 6 CME points and by the European Accreditation Council for Continuing Medical Education (EACCME) with 15 CME points.

Ethical MedTech compliant

















Rocca di Castagnoli

SAN Arlc

edi·ermes

















